

Rule 15

The Throw-in

DEFINITION – THROW-IN

Method of restarting play when whole ball has crossed the touch line.

Throw-in awarded to opponents of the player who last touched the ball.

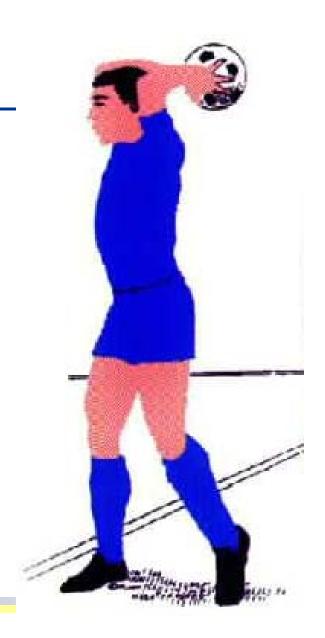
REQUIREMENTS

Thrower must:

- y Deliver from point where ball crossed line (within 1 yard)
- y Face field of play with some part of body
- Y Have part of each foot either on the touch line or on the ground outside the touch line
- Use both hands
- Deliver ball from behind and over the head

TECHNIQUE

- y Face the field of play
- y Deliver ball from behind and over head



HANDS

Both hands on ball --





---if only one hand guiding ball

FOUL

Use common sense

LOCATION OF FEET

Part of each foot on or behind touch line



RESTART

Ball is in play when:

- y Ball enters field of play, and
- y Has left hands of thrower

NOTE:

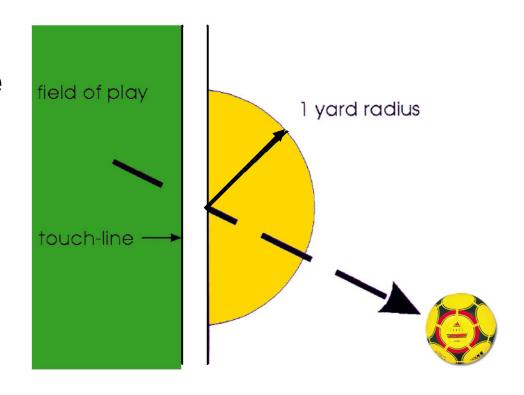
A "soft" or "slow" throw-in motion is legal.

A properly executed "flip throw" is legal.

PLACEMENT

Awarded from the point where it crossed the touch line

If not, it shall be considered to be improperly thrown



REFEREE TECHNIQUE

- Y Referee should indicate place from which the throw-in should be taken
- y If taken from improper point, throw-in awarded to other team



INFRACTIONS

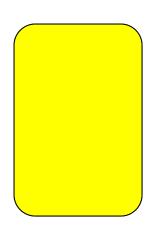
- Y Thrower plays ball second time before ball touches another player
 - x "Double touch" IFK to opponents
- y Improperly thrown or from wrong point
 - x Throw-in to opponents
- y Ball thrown directly into opponents' goal
 - x No goal restart with goal kick

INFRACTIONS

- y Ball thrown directly into own goal
 - No goal restart with corner kick
- y Ball thrown directly into opponent's goal
 - No goal restart with goal kick
- Ball does not enter field
 - Opposition throws-in at same spot

INFRACTION BY OPPONENT

y If an opponent unfairly distracts or impedes the thrower...



they are Cautioned for "unsporting behavior" and shown the yellow card.

But use Common Sense!